Health inequalities in gender minority and non-minority adolescents in Ireland

Louise Lunney, Saoirse Nic Gabhainn, András Kolto, Health Promotion Conference, NUI Galway, 16th June 2022

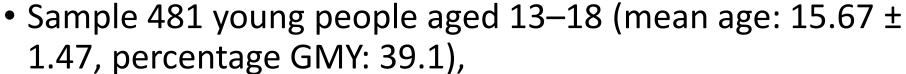





Background and Aims

- Pilot study
- Recruited adolescent members of LGBTI+ communities
- Countries Ireland, Canada, Spain, Scotland & Wales
- Presented items on birth-registered sex, gender identity, sexual orientation, health and wellbeing indicators
- Aim of pilot to test the acceptability and understandability of the items
- This study compared the health of gender minority youth (GMY) and non-minority youth in Ireland across a variety of health indicators





- Community & Snowball sampling
- Recruited via national & local LGBTI+ groups
- Ethical boards in all 4 countries agreed not to ask for parental consent
- Compared health indicators of gender minority youth and non-minority youth



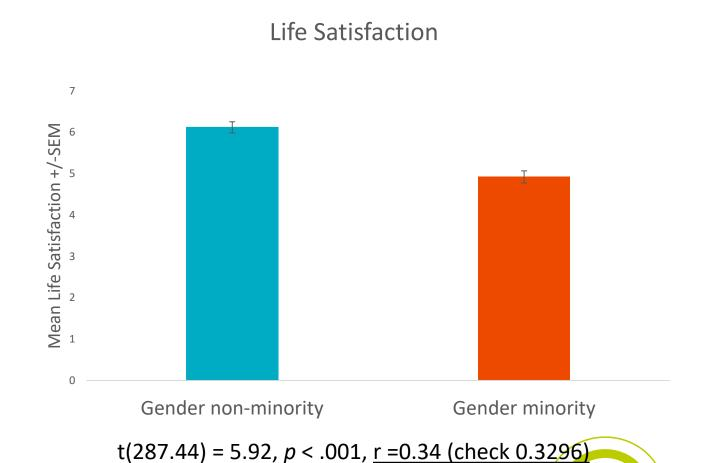
Life Satisfaction & Multiple Health Complaints

	Low life satisfaction	High life satisfaction
Non- minority	52.0%	48.0%
GMY	81.1%	18.9%

$$\chi^2(1) = 27.45, p < .001, V = .301$$

	No Multiple Health Complaints	Multiple Health Complaints
Non-minority	19.9%	80.1%
GMY	7.0%	93.0%

$$\chi 2(1) = 9.90, p = .002, V = .183$$





Body Image

	Satisfied with own body	Not satisfied with own body
Non-minority	32.7%	67.3%
GMY	34.4%	65.6%

$$\chi 2(1) = 0.09, p = .767$$



	Satisfied with body	Body is too thin
Non-minority	74.0%	26.0%
GMY	80.0%	20.0%

$$\chi 2(1) = 0.64$$
, $p = .426$

Perceived Fatness

	Satisfied with body	Body is too fat
Non-minority	37.0%	63.0%
GMY	37.6%	62.7.0%
	$\chi^2(1) = 0.01$. $\rho = .91$	18



Smoking

	Never smoked cigarettes lifetime	Ever smoked cigarettes lifetime
Non-minority	78.5%	21.5%
GMY	76.4%	23.6%

$$\chi$$
2(1) = 0.19, p = 0.663

	Did not smoke cigarettes last 30 days	Smoked cigarettes last 30 days
Non-minority	91.5%	8.5%
GMY	88.7%	11.3%

$$\chi 2(1) = 0.64$$
, $p = 0.425$

Alcohol Consumption

	Never drank alcohol lifetime	Ever drank alcohol lifetime
Non-minority	43.6%	56.4%
GMY	49.2%	50.8%

$$\chi$$
2(1) = 0.89, p = 0.345

	Did not drink alcohol last 30 days	Drank alcohol last 30 days
Non-minority	67.3%	32.7%
GMY	78.4%	21.6%

$$\chi$$
2(1) = 4.38, p = 0.036, **V** = **0.123**

Drunkenness

	Never been drunk lifetime	Been drunk lifetime
Non-minority	69.1%	30.9%
GMY	74.8%	25.2%

$$\chi$$
2(1) = 1.15, p = 0.283

	Never been drunk last 30 days	Been drunk last 30 days
Non-minority	88.5%	11.5%
GMY	92.0%	8.0%

$$\chi 2(1) = 0.98, p = 0.323$$




Traditional and Cyberbullying Victimisation

	Never or rarely been bullied	Often been bullied
Non-minority	87.8%	12.2%
GMY	75.4%	24.6%

$\chi 2(1) = 7.5$	p' = 0.006,	V = .162
-------------------	-------------	----------

	Never or rarely been cyberbullied	Often been cyberbullied
Non-minority	92.1%	7.9%
GMY	89.7%	10.3%

$$\chi 2(1) = 0.50, p = .480$$



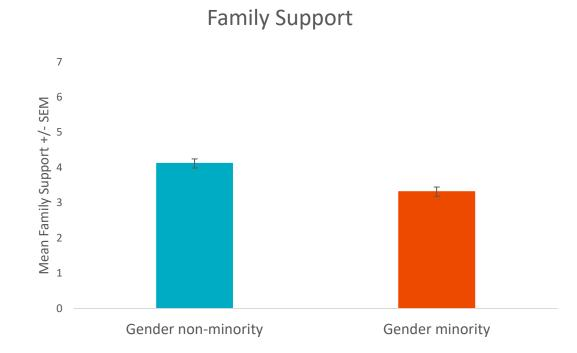




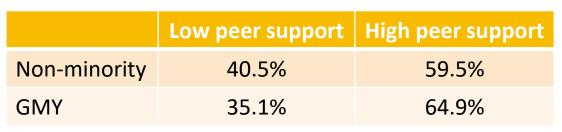


	Low family support	High family support
Non-minority	72.3%	27.7%
GMY	91.7%	8.3%

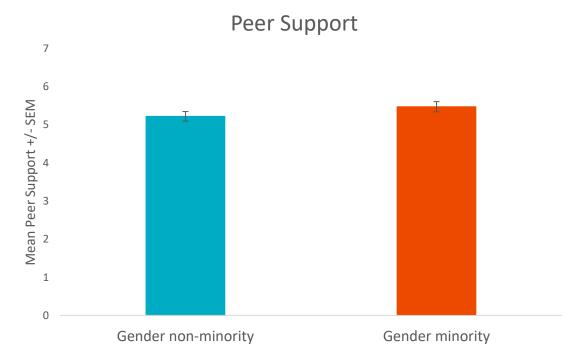
$$\chi$$
2(292) = 4.281, p < .001, r = **0.24301**



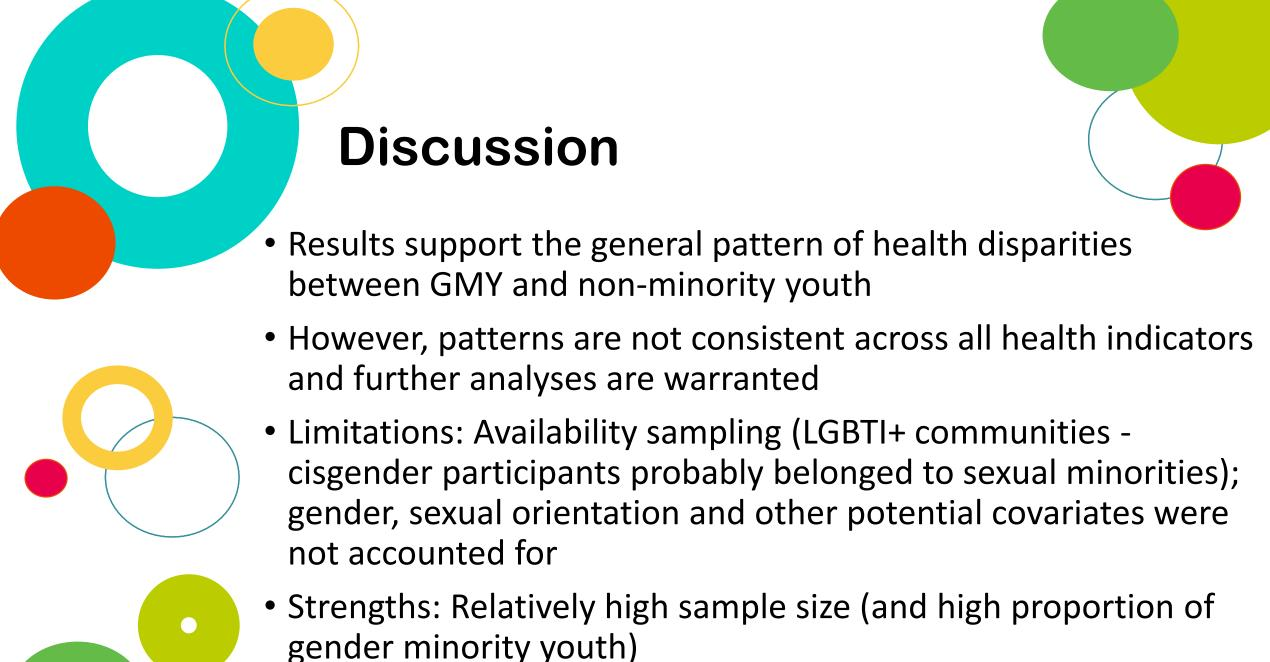
$$t(292) = 4.28, p < .001, r = 0.243$$



$$\chi^2(276.227) = -1.361, p = .175$$



$$t(276.23) = -1.36, p.175$$




Considerations for Practice and Policy

Practice:

- You may encounter GMY in your practice – don't make assumptions of gender identity based on gender expression
- Practitioners need to be familiar with LGBTI+ terminology and health needs of sexual and gender minority youth (ref. to the short report summary)

Policy:

- Urgent need for trans-inclusive healthcare and better support for gender dysphoric youth
- School curricula need to be revisited (gender minority erasure)
- Safety and inclusivity in educational and other settings, including LGBTI+ communities



Thank You!







